



FEATURES

- Offset driver improves thermal management
- Reduce energy consumption by 50-75%
- Robust design for harsh conditions
- Passive heat sink for dusty, dirty environments
- Uniform illumination
- Long life LED L89 @ 54,000 hrs
 - L70 @ 155,000 hrs
- Lightweight desigh for easy installation
- DLC Premium, Rebate eligible

APPLICATIONS

- Industrial
- Warehouse
- Manufacturing
- Machine & welding shops
- Paper & packaging converters
- Gymnasiums
- Workshops

ROUND HIGH BAY FIXTURE

LED Pro-Classic High Bay

The Pro-Classic High Bay is well suited for many retrofit renovations and new construction applications including warehouse, industrial, manufacturing, retail, and gymnasiums. It delivers uniform illumination output with 1-for-1 replacement of 175-600w HID while delivering maximum energy savings.



SPECIFICATIONS

- **POWERED BY:** 120-277v
- BEAM ANGLE: 100° Distribution
- OPERATING TEMP: -13°F to 113°F
- **CCT:** 5000K
- CRI: 82
- ENVIRONMENT: Dry and damp locations
- MOUNTING: Single eyehook with safety cable
- OPTIONS: Acrylic dome
- WARRANTY: 5 years

CERTIFICATIONS





ROUND HIGH BAY FIXTURE LED Pro-Classic High Bay



BEFORE

19999977

17'

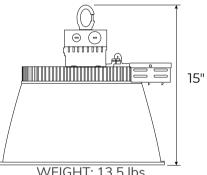
AFTER

PRODUCT SPECIFICATIONS

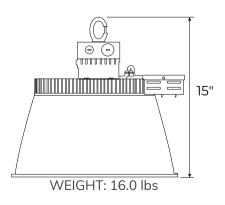
| MODEL | REPLACES | WATTAGE | LUMENS | LUMENS PER WATT |
|------------------|---------------|---------|-----------|-----------------|
| OEO-2HBA-100-850 | 250-400W HID | 100W | 13,800 LM | 137 |
| OEO-2HBA-150-850 | 400W HID | 150W | 21,120 LM | 138 |
| OEO-2HBA-200-850 | 400-600W HID | 200W | 27,170 LM | 135 |
| OEO-2HBA-240-850 | 600-1000W HID | 240W | 34,764 LM | 141 |

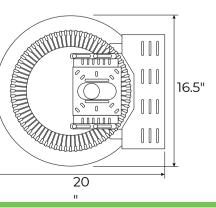
DIMENSIONS

16.5"



WEIGHT: 13.5 lbs





OEO-2HBA-200-850 OEO-2HBA-240-850

OEO-2HBA-100-850

OEO-2HBA-150-850



ROUND HIGH BAY FIXTURE LED Pro-Classic High Bay

PHOTO GALLERY



