DUSK TO DAWN (DD05)









DESCRIPTION

OEO's Dusk to Dawn luminaire or Barn Light is designed for reliable, all-night security and area lighting. This LED barn light features built-in dusk-to-dawn photocell technology for automatic on/off operation. Ideal for barns, garages, yards, and rural properties, it delivers bright, energy-efficient illumination with long-lasting performance and minimal maintenance.

SPECIFICATION FEATURES

Overview

- Initial Delivered Lumens: 6,150~12,200lm
- CRI: ≥ 70
- Mounting: Mounts directly to wall surface or to pole with mounting arm (accessory sold separately)

Construction

- Durable, die-cast aluminum housing silver gray polyester powder-coat finish
- · Photocell included

Recommended use

- General Area Illumination
- Entryways & Pathways
- Yards & Loading Docks

• Lifespan: Estimated >50,000 Hours Electrical

• Input Voltage: 120-277V

• Replaces up to 250W MH

• CCT: Optioal 4000K and 5000K

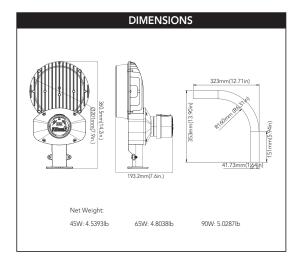
- Power Factor: ≥ 0.9
- Total Harmonic Distortion: ≤20%
- Operating Temperature Range: -40° C + 40° C (- 40° F + 104° F)

Certifications

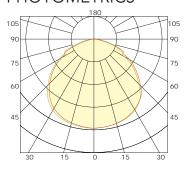
- $\bullet \ \mathsf{DesignLights} \ \mathsf{Consortium^{\mathsf{TM}}} \ \mathsf{Qualified}.$
- UL cUL wet location listed.

 $\label{eq:Note:DesignLights} \textbf{Note:} \ \textbf{DesignLights} \ \textbf{Consortium}^{\text{TM}} \ \textbf{Qualified} \ \text{and classified for DLC} \\ \textbf{Standard} \ \textbf{(all lumen packages)}, \ \text{refer to www.designlights.org} \ \text{for details.} \\$

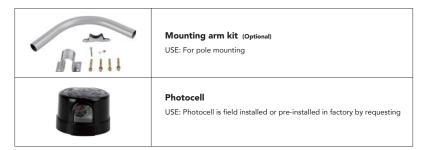




PHOTOMETRICS



ACCESSORIES



PERFORMANCE DATA

SYSTEM WATTS	VOLTAGE	CRI	LUMENS (4000K)	LPW (4000K)	LUMENS (5000K)	LPW (5000K)
45W	120-277V	70	6150lm	137 lm/W	6200lm	138 lm/W
65W	120-277V	70	8650lm	133 lm/W	8800lm	135 lm/W
90W	120-277V	70	12200lm	136 lm/W	12200lm	136 lm/W

ELECTRICAL DATA

Number Of Drivers	Driver Current (mA)	Nominal Power (W)	INPUT VOLTAGE (V)	CURRENT (Amps)
		45	120	0.38
1	1100	45	208	0.22
'	1100	45	240	0.19
		45	277	0.16
		65	120	0.54
1	1630	65	208	0.31
'		65	240	0.27
		65	277	0.23
		90	120	0.75
1	2270	90	208	0.43
'	22/0	90	240	0.38
		90	277	0.32

ORDERING GUIDE					Example: MDD05 45W 27V XXK Y Y Y			
	Fixture Type	Wattage	Voltage	ССТ	Finish	Photocell	Internal Code	
	DD05	45 45W	27V 120-277V	40K 4000K	SG Silver Gray	P0 With 120-277V Photocell	Blank	
		65 65W		50K 5000K	D Dark Bronze		Alphanumeric	
		90 90W			B Black			
					W White			